

CBL-NM-75+ Model Series

75 Ω DC to 3000 MHz

The Big Deal

- Wideband, DC to 3000 MHz
- Excellent Return Loss, 24 dB typ.
- Performance Qualified to 20,000 Flexures



CASE STYLE: ND1920-XX

XX= cable length in inches

Product Overview

Mini-Circuits CBL-NM-75+ series 75Ω test cables provide extra rugged yet flexible construction, performance qualified up to 20,000 flex cycles for test applications from DC to 3000 MHz, backed by our 6-month product guarantee. Connectors are N-type (M) to N-type (M). Inner conductor is solid silver-plated, copper clad steel, and shield is silver-plated copper braid with aluminum-polymide tape interlayer. Available in a variety of lengths.

Key Features

Feature	Advantages			
Wideband, DC to 3000 MHz	Wide frequency range covers many applications.			
High power handling: • 338W @ 0.5 GHz • 98W @ 3 GHz	High power handling makes CBL test cables suitable for applications with a wide range of requirements.			
Good return loss, 24 dB typ. and low insertion loss	Well matched for 75 Ω systems across the entire frequency band.			
Extra rugged, triple shield cable construction	CBL-NM-75+ test cables provide outstanding durability, flexibility, and shielding effectiveness.			
Passivated stainless steel N-Male connectors	Long connector mating cycle life.			
Superior stability of insertion loss and return loss	Reliable performance in almost any test layout configuration.			

Notes

A. Performance and quality attributes and conditions not expressly stated in this specification document are intended to be excluded and do not form a part of this specification document.

B. Electrical specifications and performance data contained in this specification document are based on Mini-Circuit's applicable established test performance criteria and measurement instructions.

C. The parts covered by this specification document are subject to Mini-Circuits standard limited warranty and terms and conditions (collectively, "Standard Terms"); Purchasers of this part are entitled to the rights and benefits contained therein. For a full statement of the Standard Terms and the exclusive rights and remedies thereunder, please visit Mini-Circuits' website at www.ninicircuits.com/MCLStore/terms.jsp



Test Cable

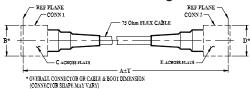
DC to 3000 MHz

Maximum Ratings

Operating Temperature	-55°C to 105°C
Storage Temperature	-55°C to 105°C
Power Handling at 25°C,	338W at 0.5 GHz
Sea Level	210W at 1 GHz
	143W at 2 GHz
	98W at 3 GHz

Permanent damage may occur if any of these limits are exceeded.

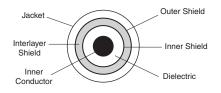
Outline Drawing



Outline Dimensions (inch)

	A	В	C	D	E		I	wt	
Feet	Meters	.81	.750	.81	.750	Feet	Meters	grams	
3	0.91	20.57	19.05	20.57	19.05	0.09	0.03	128	

Cable Cross Section



Cable Construction	
Inner Conductor	Solid Silver Plated Copper Clad Steel
Dielectric	Solid PTFE
Shield	Silver-Plated Copper Flat Ribbon Braid Aluminum-Polymide Tape Interlayer Silver-Plated Copper Braid (90%k)
Jacket	Blue FEP
Connectors	
 nassivated stainless ste 	el

- thick wall interface (SMA)
- gold plated beryllium copper center contacts
- PTFE dielectric

Product Guarantee*

Mini-Circuits® will repair or replace your test cable at its option if the connector attachment fails within \underline{six} months of shipment. This guarantee excludes cable or connector interface damage from misuse or abuse.

Features

- · RoHS compliant
- wideband coverage, DC to 3000 MHz
- extra rugged construction with strain relief for longer life
- · stainless steel N-Male connectors for long mating-cycle life
- useful over temperature range, -55°C to 105°C
- · triple shield cable for excellent shielding effectiveness
- · flexible for easy connection & bend radius
- · 6 month guarantee*

Applications

- high volume production test stations
- research & development labs
- environmental & temperature test chambers
- replacement for OEM test port cables
- · field RF testing
- · cellular infrastructure site testing

CBL-3NM-75+



CASE STYLE: ND1920-3

Connectors Model Conn1 Conn2 N-MALE N-MALE CBL-3NM-75+

+RoHS Compliant

The +Suffix identifies RoHS Compliance. See our web site for RoHS Compliance methodologies and qualifications

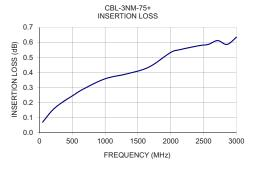
Flectrical Specifications at 25°C

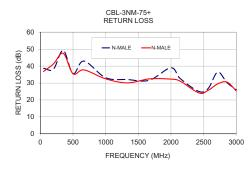
Liectrical Specifications at 25 G						
Parameter	Condition (MHz)	Min.	Тур.	Max.	Unit	
Frequency Range		DC		3000	MHz	
Length ¹		3			FT	
Insertion Loss	DC - 500	_	0.27	0.41	dB	
	500 - 1000	_	0.41	0.55		
	1000 - 2000	_	0.60	0.77		
	2000 - 3000	_	0.70	0.95		
Return Loss	DC - 500	26	32	_	dB	
	500 - 1000	26	30	_		
	1000 - 2000	23	26	_		
	2000 - 3000	23	24	_		

1. Custom sizes available, consult factory

Typical Performance Data

Insertion Loss (dB)			
	N-MALE	N-MALE	
0.07	38.6	36.8	
0.15	38.1	41.2	
0.20	49.3	47.5	
0.24	35.5	35.5	
0.29	42.9	37.7	
0.36	33.1	32.5	
0.39	32.0	30.1	
0.44	31.6	32.4	
0.53	39.0	32.3	
0.55	32.6	31.0	
0.58	25.0	24.1	
0.59	26.9	25.7	
0.61	36.4	29.5	
0.59	30.3	30.5	
0.63	26.1	25.3	
	0.07 0.15 0.20 0.24 0.29 0.36 0.39 0.44 0.53 0.55 0.58 0.59	(dB) (dl) N-MALE 0.07 38.6 0.15 38.1 0.20 49.3 0.24 35.5 0.29 42.9 0.36 33.1 0.39 32.0 0.44 31.6 0.53 39.0 0.55 32.6 0.58 25.0 0.59 26.9 0.61 36.4 0.59 30.3	N-MALE N-MALE 0.07 38.6 36.8 0.15 38.1 41.2 0.20 49.3 47.5 0.24 35.5 35.5 0.29 42.9 37.7 0.36 33.1 32.5 0.39 32.0 30.1 0.44 31.6 32.4 0.53 39.0 32.3 0.55 32.6 31.0 0.58 25.0 24.1 0.59 26.9 25.7 0.61 36.4 29.5 0.59 30.3 30.5





- A. Performance and quality attributes and conditions not expressly stated in this specification document are intended to be excluded and do not form a part of this specification document.

 B. Electrical specifications and performance data contained in this specification document are based on Mini-Circuit's applicable established test performance criteria and measurement instructions.

 C. The parts covered by this specification document are subject to Mini-Circuits standard limited warranty and terms and conditions (collectively, "Standard Terms"); Purchasers of this part are entitled to the rights and benefits contained therein. For a full statement of the Standard Terms and the exclusive rights and remedies thereunder, please visit Mini-Circuits' website at www.ninicircuits.com/MCLStore/terms.jsp