OUTPUT
Frequency
125 MHz
Level
+13 dBm ±2 dB into 50 ohms
STABILITY
Aging
1 x 10 ⁻⁶ per year
after 30 days operating, typical
Phase Noise L(f), Static
100 Hz -125 dBc/Hz
1 kHz -150 dBc/Hz
10 kHz -168 dBc/Hz
100 kHz -170 dBc/Hz
Temperature Stability
±5 x 10 ⁻⁷ , 0° to +50°C (Ref +25°C)
Harmonics
≤ -30 dBc
Spurious
≤ -90 dBc, excluding power
supply line related spurs
MECHANICAL
Dimensions
2 x 2 x 0.7"
Connectors
SMA(f) and solder pins on side
Packaging
Nickel-plated machined
aluminum case (CV-1A)
POWER REQUIREMENTS
Warm-Up Power
≤ 6 Watts for 5 minutes
Total Power
≤ 3 Watts at +25°C
Supply Voltage
+15 VDC ±5%
ADJUSTMENT
Mechanical Tuning
±4 x 10 ⁻⁶
Electrical Tuning
±2 x 10 ⁻⁷ , ±5 VDC
Negative slope

CRYSTAL	
Туре	
125 MHz SC-Cut (low-g)	
Acceleration Sensitivity	
≤ 5 x 10 ⁻¹⁰ /g per axis, typical	

ENVIRONMENTAL Operating Temperature 0° to +50°C

Storage Temperature -40° to +85°C

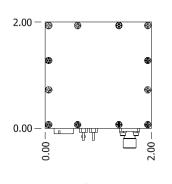
OTHER Label

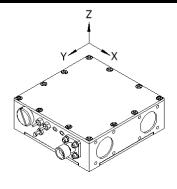
Use conventional label with the following information: 501-26863 (Current Rev.) 125 MHz Citrine +15 VDC Serial # - Date Code

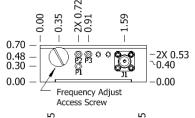
Test Data

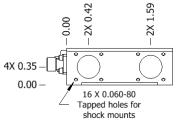
Output Level
Phase Noise, Static
Temperature Stability
Harmonics, Spurious
Power – Warm-up and Total
Tuning – MT and ET

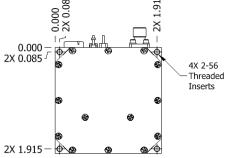
REV	DATE	REVISION RECORD	DWN	AUTH
-	05-29-13	Initial Release	PAC	











	CV-1A
Connector	Function
P1 P2 P3 J1	Ground, Case Supply Voltage Electrical Tuning RF Output

Connector numbers are for reference only and will not be marked on unit.



Wenzel Associates, Inc.

Austin, Texas

Standard 125 MHz-SC Citrine Crystal Oscillator

P/N: 501-26863	Rev:	Date 0	5-29-13	Drawn:		Ref: SPR
Tolerances: (except as noted) Dimensions are in inches	0.XX Dec: ±0.030"		0.XXX Dec: ±0.010"	FSCM: 62821	F	Page 1 of 1